

Leading intimate healthcare

Roadshow presentation **9M 2017/18**

Coloplast A/S - Ostomy Care / Continence Care / Wound & Skin Care / Urology Care



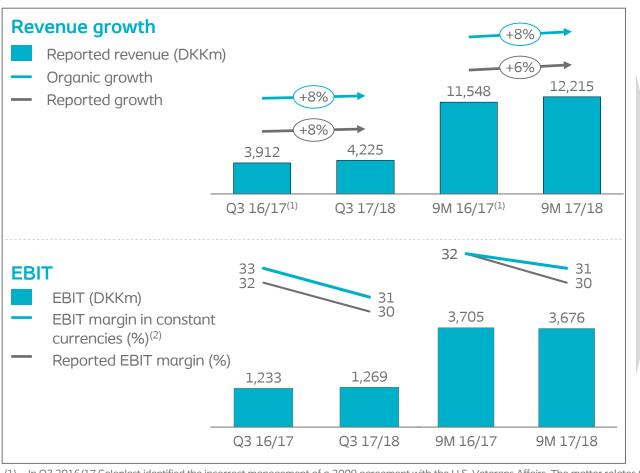
Forward-looking statements

The forward-looking statements contained in this presentation, including forecasts of sales and earnings performance, are not guarantees of future results and are subject to risks, uncertainties and assumptions that are difficult to predict. The forward-looking statements are based on Coloplast's current expectations, estimates and assumptions and based on the information available to Coloplast at this time.

Heavy fluctuations in the exchange rates of important currencies, significant changes in the healthcare sector or major changes in the world economy may impact Coloplast's possibilities of achieving the long-term objectives set as well as for fulfilling expectations and may affect the company's financial outcomes.



In Q3 Coloplast delivered 8% organic growth for the fifth consecutive quarter



Q3 Highlights

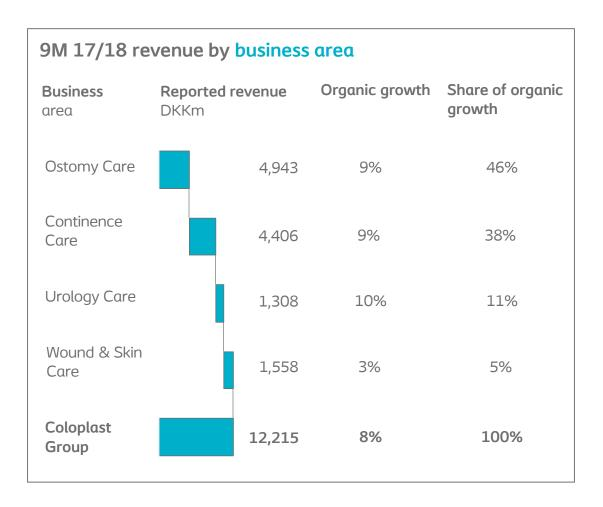
- Q3 organic growth of 8% (8% reported growth in DKK⁽¹⁾)
 - Negative FX impact from USD/DKK and ARS/DKK. Acquisitions contributed 1% to growth
- Strong momentum in Chronic Care driven by new products and double digit growth in the US
- Wound Care organic growth improved to 12% in Q3 driven by Europe and China
- Restructuring costs of DKK 21m in Q3 (DKK 29m YTD) related to reduction of production employees in DK
 - Completion of plan (GOP3) to reduce from 700 to 400 people
 - Initiation of plan (GOP4) to reduce by 200 people in 17/18-18/19
- Q3 EBIT margin of 31% in constant FX rates and 30% in DKK
- Updated financial guidance for 2017/18:
 - Organic revenue growth of ~8% vs. previously 7-8% and ~6% reported growth in DKK, assuming:
 - Limited impact from patent expiry vs. previously DKK -50m
 - Negative up to DKK 100m from Greek price reform
 - Unchanged EBIT margin of 31-32% in constant exchange rates and ~31% in DKK

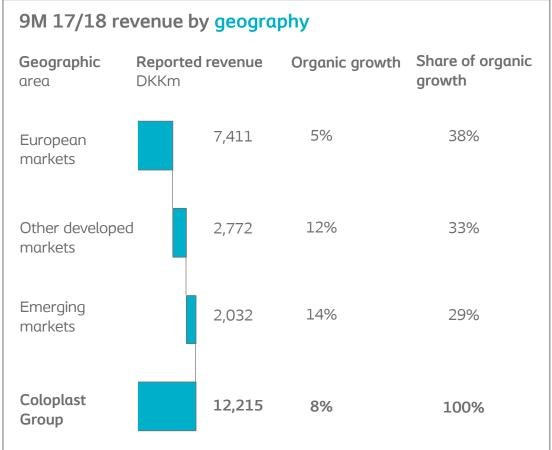


⁽¹⁾ In Q3 2016/17 Coloplast identified the incorrect management of a 2009 agreement with the U.S. Veterans Affairs. The matter relates to Continence Care products and was treated as a one-off adjustment of DKK -90m recognized directly in the Q3 revenue. The matter did not affect the organic growth rate for the reporting period.

⁽²⁾ EBIT margin in constant currencies in Q3 2016/17 and 9M 2016/17 is adjusted for the one-off of DKK -90m from Veterans Affairs to make margins comparable.

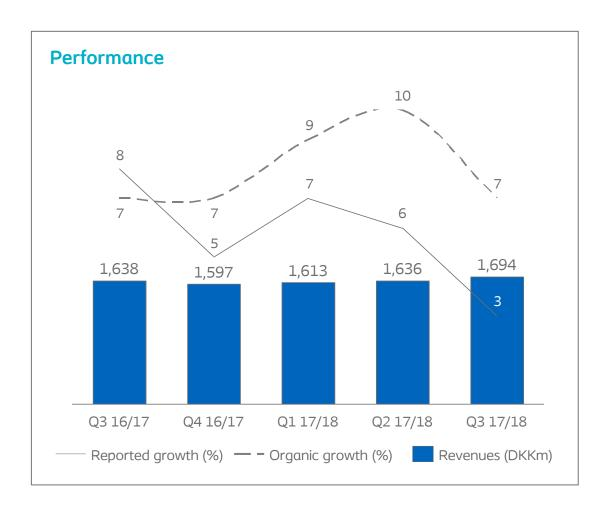
8% organic growth in 9M driven by strong performance across business areas







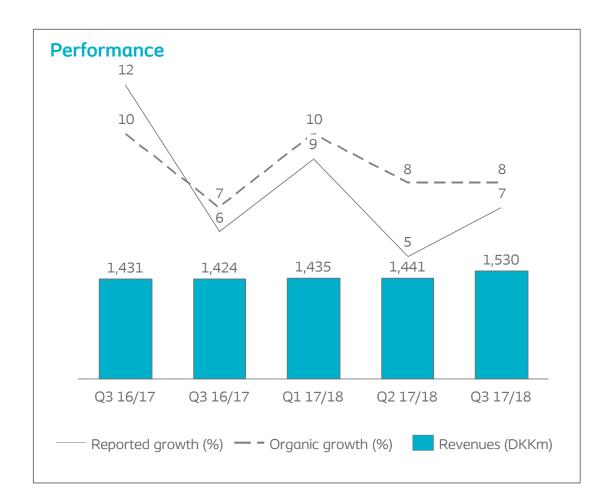
Ostomy Care grew 7% organically in Q3 driven by SenSura® Mio range and Brava® accessories



- 9M organic growth of 9% (reported growth 5%). Q3 2017/18 organic growth of 7% (3% reported growth)
- Acquired growth was 1% in Q3 and 9M resulting from acquisitions in the distribution channel
- Growth in Q3 driven by China, UK and the US
- Growth in Q3 negatively impacted by timing of tenders in Emerging Markets as well as price reductions in Greece as a consequence of the price reform implemented October 2017
- Strong growth in **SenSura**® **Mio** portfolio in Q3 driven by the UK, Germany and the US, especially driven by **SenSura**® **Mio Convex**
 - SenSura® Mio Concave is now launched in 9 countries with continued positive feedback
- The **SenSura**® and **Assura/Alterna**® portfolio continued the positive growth contribution in Q3 driven by Emerging markets
- Q3 growth in **Brava**® accessories driven by the US and China



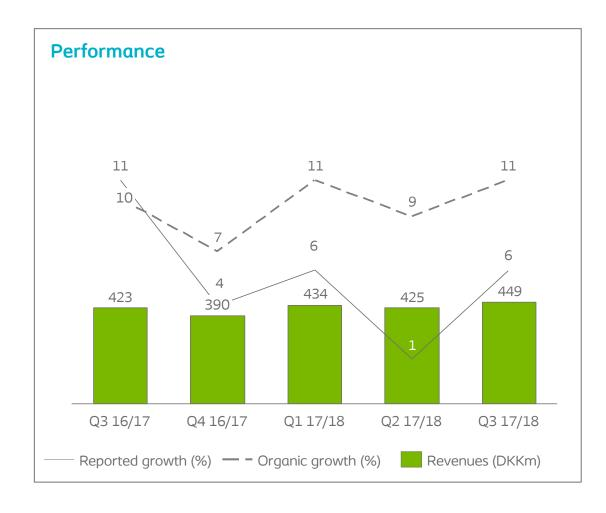
Continence Care grew 8% in Q3 driven by SpeediCath® intermittent catheters and Peristeen®



- 9M 2017/18 organic growth of 9% (7% reported growth). Q3 2017/18 organic growth of 8% (7% reported growth)
- Acquired growth was 2% in 9M resulting from acquisitions in the distribution channel. Acquired growth in Q3 was 3%
- Growth continues to be driven by **SpeediCath®** intermittent catheters and **Peristeen®**
- Q3 growth in **SpeediCath**® compact catheters driven by the US, France and the UK
- Q3 growth in SpeediCath® standard catheters driven by the US and Emerging markets
 - Impact of the patent expiry of SpeediCath® standard catheters remained limited in Q3
- Q3 growth in **SpeediCath® Flex** catheters driven by Europe and the US
 - Launch of SpeediCath® Flex Coudé Pro in May has been well received



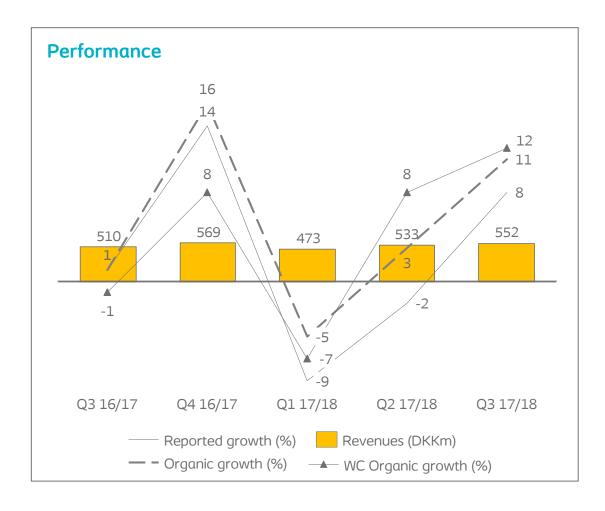
Urology Care grew 11% in Q3 primarily driven by US sales of Titan® penile implants



- 9M 2017/18 organic growth of 10% (5% reported growth). Q3 2017/18 organic growth of 11% (6% reported growth)
- Q3 growth mainly driven by the US, but also France and Emerging markets
 - US growth driven by the increased sales and marketing investments in 2016/17 and 2017/18
- Continued strong growth in sales of Titan® penile implants in the US in Q3
- Continued satisfactory growth in sales of Altis® slings in the US
- In Q3 sales of disposable surgical products, including endourology, were driven by France and Italy



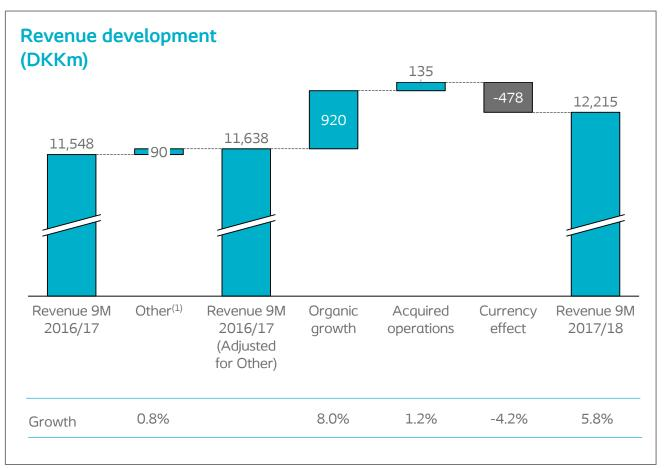
Continued improvement in Wound Care in Q3 driven by Europe and China



- 9M 2017/18 organic growth of 3% (negative 1% reported growth). Q3 2017/18 organic growth of 11% for Wound & Skin care (8% reported growth)
- Q3 2017/18 organic growth of 12% for Wound Care in isolation
 - Q3 growth driven by good momentum across Europe and in China
 - Q3 growth was positively impacted by easy comparison period in Greece caused by inventory reductions in Q3 2016/17 following the reimbursement reform in 2016. Greece continued to be negatively impacted by the price reform implemented in October 2017
- Satisfactory sales growth in Biatain[®] Silicone driven by Europe and the Biatain[®] Silicone Sizes & Shapes portfolio
- Q3 growth in Skin Care was negative due to intensifying competition in the US
- As expected, growth in Q3 was positively impacted by the rebound in sales from contract manufacturing of Compeed



9M 17/18 reported revenue driven by strong organic growth but significantly impacted by FX

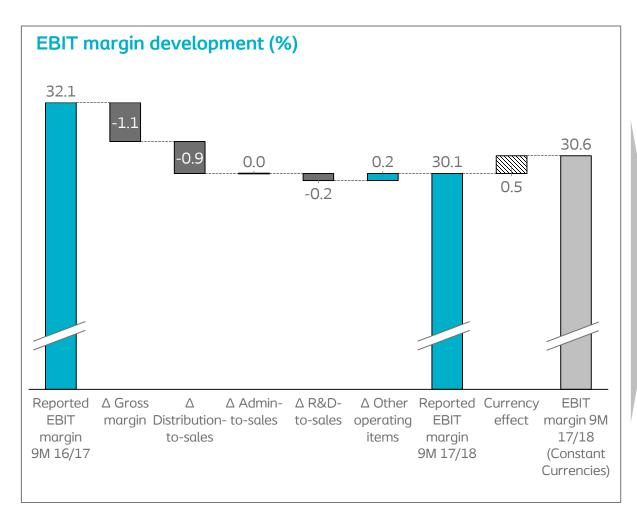


¹⁾ Estimated DKK 90m one-off revenue adjustment related to incorrect management of a contract with U.S. Veterans Affairs in Q3 2016/17.

- 9M 2017/18 reported revenue increased by DKK 667m or 6% compared to 9M 2016/17
- The majority of growth was driven by organic growth contributing DKK 920m or 8% to reported revenue
 - Organic growth in 9M positively impacted by the comparison period with DKK ~70m from inventory reductions by distributors in US Chronic Care in Q1 2016/17
- Revenue from acquisitions contributed DKK 135m or 1%, resulting from the acquisitions of distribution companies Comfort Medical in Q1 2016, Lilial and IncoCare in Q2 2018
- Foreign exchange rates had a significant negative impact of DKK 478m or -4% on reported revenue primarily due to the depreciation of the USD, ARS, GBP, BRL, JPY and CNY against the Danish kroner



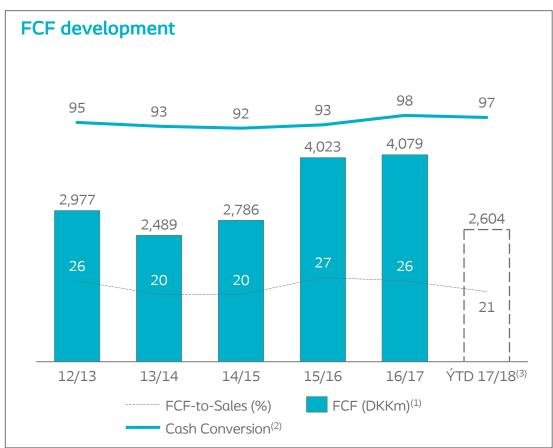
9M EBIT margin dilution due to increased commercial investments across business areas and regions



- EBIT fell 1% to DKK 3,676m with a reported margin of 30% (31% in constant currencies) compared to 32% last year
- Gross margin of 67% compared to 68% same period last year
 - Continued efficiency gains and positive impact from relocation of manufacturing
 - Negatively impacted by product mix, depreciation and DKK 29m in restructuring costs related to reduction of production employees in DK
 - Completion of plan (GOP3) to reduce from 700 to 400 people
 - Initiation of plan (GOP4) to reduce by 200 people in 17/18-18/19
 - Negative impact of 60 basis points from FX rates on the gross margin
- Distribution-to-sales of 29% (28% in 9M 2016/17)
 - Increase driven by investments in sales and marketing initiatives across business areas and regions
- Admin-to-sales of 4% on par with last year
- R&D costs increased 10% compared to 9M last year due to increased activity
- Other operating income/expenses of DKK 35m vs. DKK 15m last year due to a non-recurring income in Q1 from a settlement related to Urology Care patent rights



Adjusted for Mesh settlements and acquisitions, FCF was 3% higher than 9M last year



- Free cash flow in 9M was positive DKK 1,988m compared to DKK 322m in 9M 2016/17
 - Reported EBITDA 11m DKK lower than same period last year
 - NWC-to-sales of 24% compared to 25% in the beginning of the fiscal year
 - CAPEX-to-sales of 4% compared to 4% in 9M 2016/17, the increase is due to investments in the expansion of Nyírbátor and the acquisition of land in Costa Rica in Q3 for the establishment of new manufacturing
- FCF ex. Mesh impact and acquisitions was DKK 2,604m, 3% or DKK 77m higher compared to DKK 2,527m in 9M last year mainly due to improved working capital management



¹⁾ FCF adjusted for Mesh payments in 2013/14, 2014/15, 2015/16. Adjustment for Mesh payments includes DKK 500m insurance coverage in 2013/14 and 2014/15 combined. 2016/17 FCF adjusted for Mesh payments and acquisition of Comfort Medical. 2017/18 FCF adjusted for Mesh payments and acquisitions.

²⁾ Cash Conversion calculated as FCF ex. Mesh payments, interest payments, tax payments, M&A and marketable securities relative to EBIT before special items.

Upgraded organic growth guidance for FY 2017/18

	Guidance 2017/18	Guidance 2017/18 (DKK)*	Key assumptions
Sales growth	~8% from 7-8% (organic)	Unchanged at ~6%	 Limited impact from patent expiry Up to 1% negative price pressure of which up to DKK 100m from price reform in Greece DKK guidance includes growth from Comfort Medical in Q1 and Lilial and IncoCare in Q2-Q4
EBIT margin	Unchanged at 31-32% (constant exchange rates)	Unchanged at ~31%	 Impact from Greece Incremental investments of up to 2% of revenue DKK 45m from reduction in DK production employees and GOP4 Includes Comfort Medical, Lilial and IncoCare
CAPEX (DKKm)		~700	 Factory expansion in Nyírbátor New machines for new and existing products Land acquired for new factory in Costa Rica
Tax rate		~23%	

^{*}DKK guidance is based on spot rates as of August 2 2018





Coloplast Capital Market Day 2018

18 September 2018 in Copenhagen – SAVE THE DATE!

The purpose of the event is to provide institutional investors and financial analysts with the opportunity to get an update on the business and insights into key strategic themes. Please contact dkasso@coloplast.com to register.



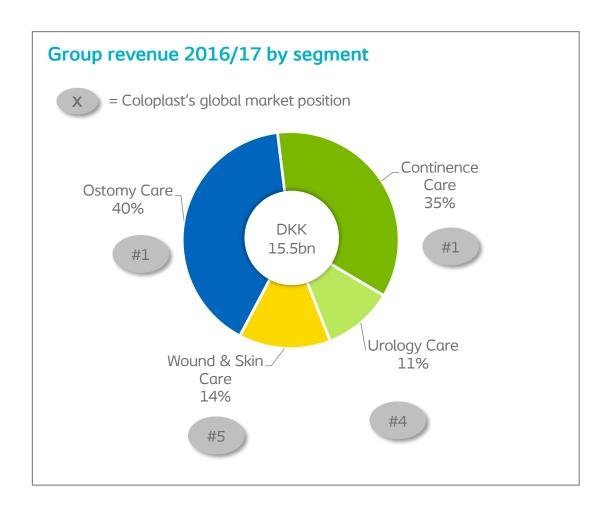


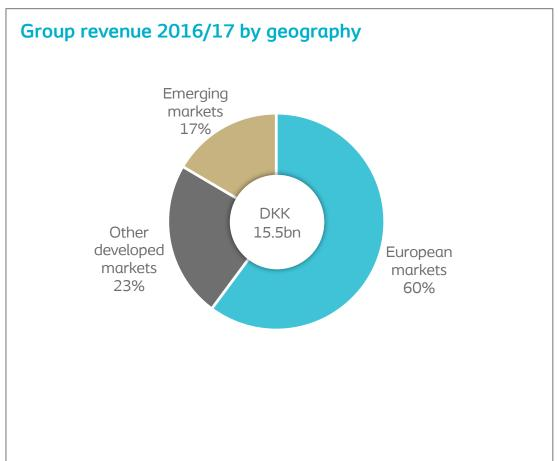
Leading intimate healthcare

Introduction to Coloplast



Coloplast has four business areas all with global sales presence







Coloplast specializes in intimate healthcare needs

Who are our typical users

How do we help them?

Ostomy Care

People who have had their intestine redirected to an opening in the abdominal wall

SenSura® Mio Ostomy bag



Continence Care People in need of bladder or bowel management

SpeediCath®
Flexible male
urinary catheter



Urology Care People with dysfunctional urinary and reproductive systems

Titan® OTR Penile implant



Wound Care

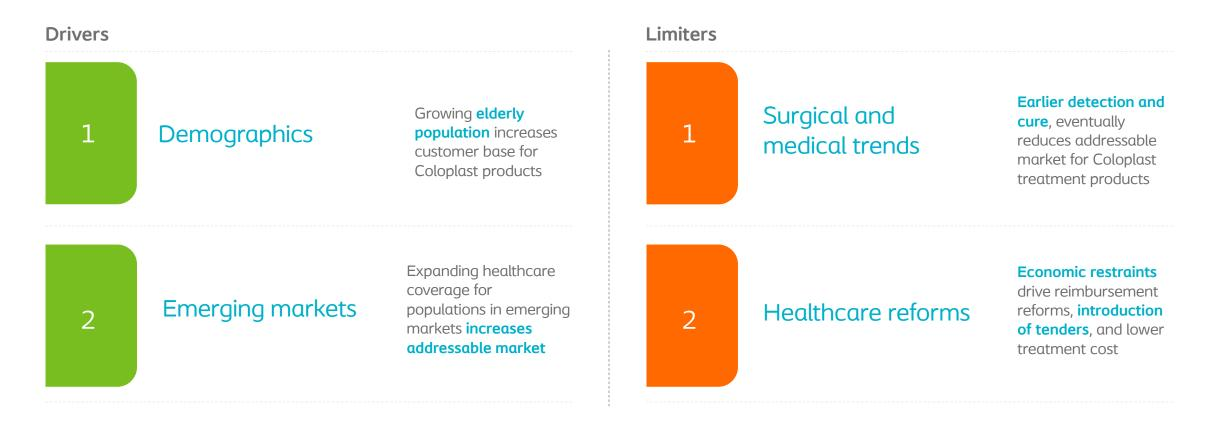
People with difficult-to-heal wounds

Biatain® Silicone Foam wound dressing





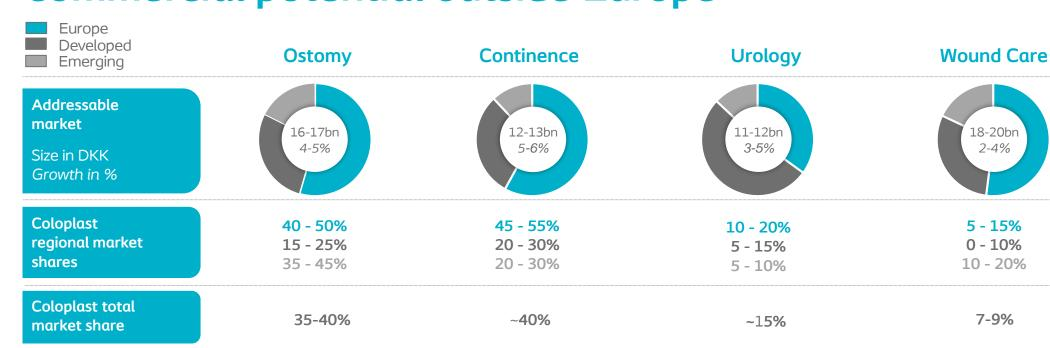
Intimate healthcare is characterized by stable industry trends



Coloplast addressable market growth is 4-5%



Coloplast has strong market positions in Europe and great commercial potential outside Europe



> smith&nephew BAARD





18-20bn

2-4%

5 - 15%

0 - 10%

10 - 20%

7-9%

Key drivers and limiters

competitors

Kev

Ageing population

ConvaTec (III

** Hollister

- · Increasing access to healthcare
- Health care reforms
- Re-use of products outside Europe

- Wellspect IBA/IRID **X** Hollister
- Ageing population
- IC penetration potential
- Up-selling
- Health care reforms
- Commoditization

- Ageing, obesity
- Underpenetration
- Cost consciousness

ETHICON Scientific

- Clinical requirements
- Less invasive/office procedures

- · Ageing, obesity, diabetes
- New technologies
- Healthcare reforms
- Competition
- Community treatment



Coloplast's LEAD20 strategy will drive revenue and earnings growth across 4 major themes

1 Superior products & innovation

2 Unique user focused market approach

3 Unparalleled efficiency

4

Strong leadership development





Long-term guidance for the LEAD20 strategy period aimed at accelerating growth and long-term value creation

Revenue growth annual organic

7-9%

EBIT margin constant currencies

>30%



Growth acceleration to be driven through two key pillars and GOP4 will continue to drive unparalleled efficiency



Two pillars to drive growth

- I. Accelerated organic investments
 - I. Invest up to 2% of topline p.a. in new incremental investment cases
 - II. Emerging markets, US, selected countries in Europe
- II. Active pursuit of inorganic opportunities to strengthen our service offering towards consumers

Unparalleled efficiency

I. Global Operations Plan 4 to improve EBIT margin by 150bp with full effect from 2020/21¹

1) Based on EBIT FY2016/17



For 17/18 we are committing up to 2% of revenue in incremental commercial investments



































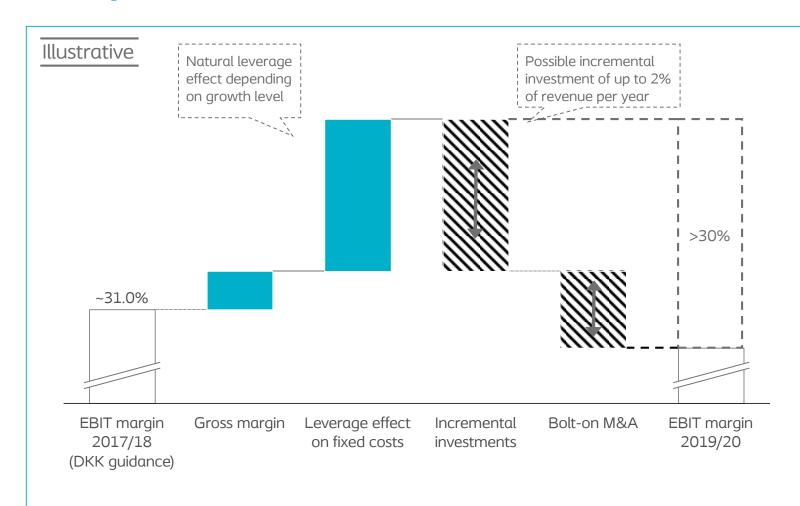








EBIT margin development is a function of scalability, cost discipline, investments and M&A



Future drivers of EBIT margin

EBIT will be positively impacted by:

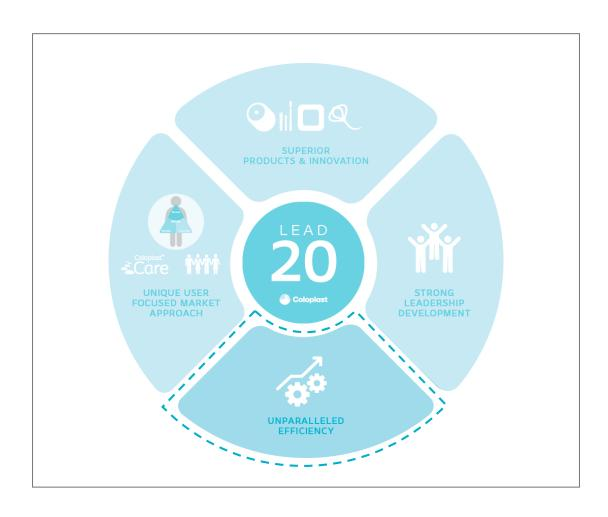
- Leverage effect on fixed costs e.g. distribution, admin and R&D costs
- + Innovation Excellence savings of DKK 80-100m with full effect in 18/19
- + Global Operations Plan 4 savings of 150bps with full effect in 20/21
- + Utilisation of Business Centre in Poland

EBIT will be negatively impacted by:

- Investments in P/L (Commercial & R&D)
- Product mix in production
- · Wage increases in Hungary
- Restructuring costs
- Additional bolt-on acquisitions



Global Operation Plan 4 aims to support LEAD20 through continued unparalleled efficiency and financial discipline



GOP4 Highlights

- Deliver 150 basis points in EBIT margin improvements with full effect from 2020/21¹
 - Driven primarily by continued cost efficiency, procurement savings and reduction of production employees in Denmark by 200 by end 2018/19
- Next new volume factories will be located in Costa Rica.
- GOP4 will require expansion of the organisation in Hungary and building an organisation in Costa Rica
- GOP4 will further strengthen ramp-up capabilities in low-cost countries and consolidate pilot production in Mørdrup, Denmark
 - Aim to close factory in Thisted, Denmark by the end of 2018/19
 - GOP4 will require restructuring costs of DKK ~50m split over 2017/18 and 2018/19
- Before 2020/21 the savings that are realised can be reinvested and are therefore included in the long-term minimum 30% fixed currency EBIT margin guidance



¹⁾ Based on EBIT FY2016/17

We have launched innovative products across business areas and invested heavily in Consumer activities

Continence Care

Ostomy Care

Consumer Care









Wound Care

Urology Care











We have initiated a very ambitious Clinical Performance Program to tackle the biggest issues users face

What really matters to people using catheters?



45 %

of users describe UTIs are their greatest challenge in life¹

* People answering 'not being able to walk: 22%', 'not be able to travel: 9% '



2.7

UTIs per user on average every year¹

What really matters to people living with a stoma?



93 %

worry about leakage²



30%

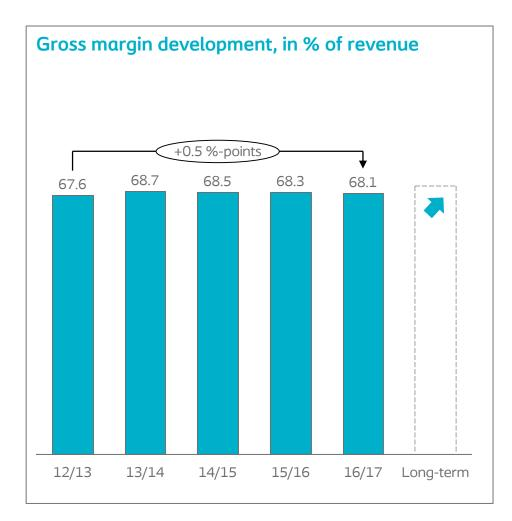
of users experience skin irritation at least weekly³

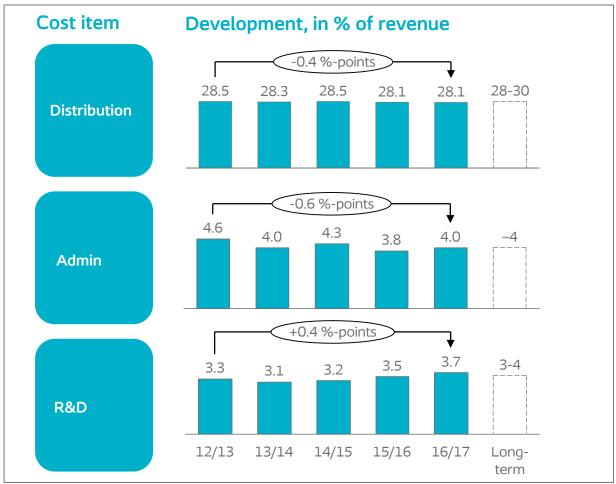
²⁾ Source: Ostomy Life Study 2016, ECET Coloplast Pre-Event (n=4,235), (Data-on-file) VV-0191619 3) Source: OC Usage Pattern Study 2015, (Data-on-file) VV-0147638



¹⁾ Source: Coloplast IC user survey, January 2016 (n=2,942), (Data-on-file) VV-0122794

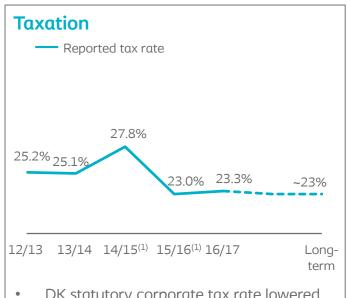
Profitability uplift to be driven by scalability and efficiency improvements



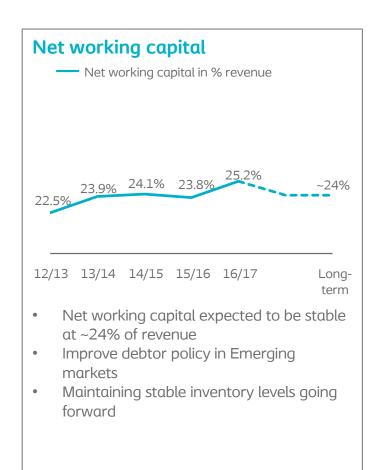


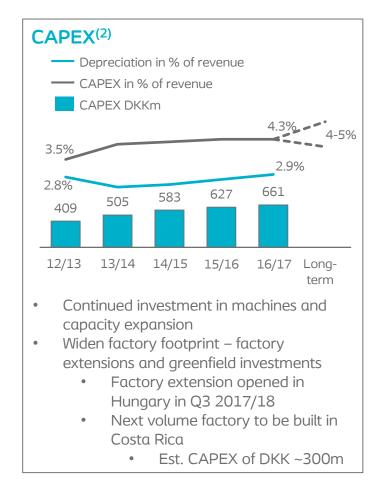


We will continue to deliver strong and attractive free cash flows ...



- DK statutory corporate tax rate lowered to 22% in 2016
- Coloplast tax rate expected to be ~23% going forward



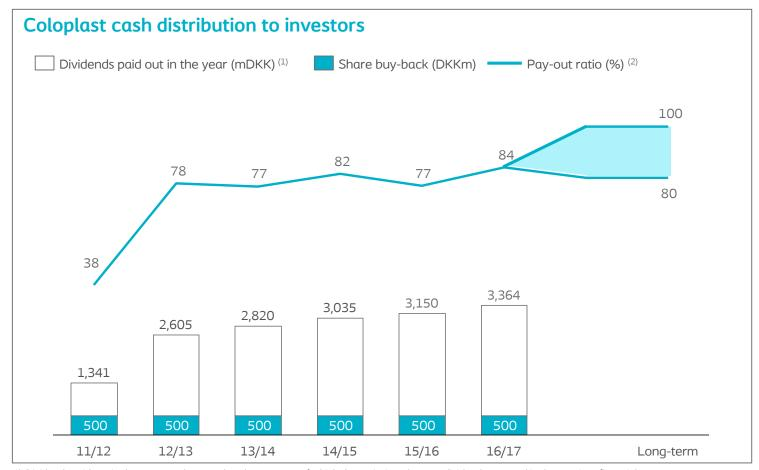




Impacted by provision for Mesh litigation

Gross investments in PPE

...and continue to provide attractive cash returns despite large investments in commercial and expansion activities



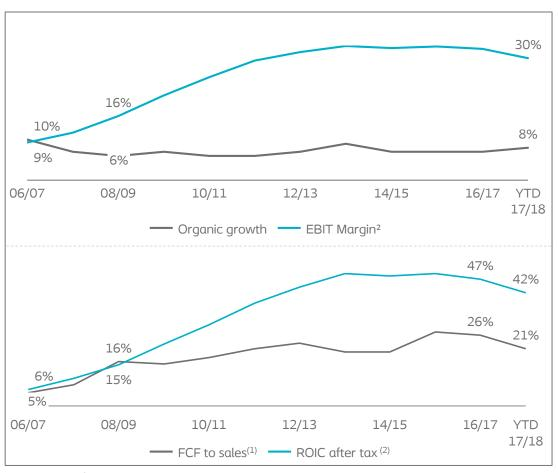
1) Dividends paid out in the year are the actual cash payments of which the majority relates to dividend proposed in the previous financial year

- Coloplast returns excess liquidity to shareholders in the form of dividends and share buy-backs
- Dividend is paid twice a year after the half-year and full-year financial reporting
- Total dividend of DKK 15.0 per share for 2016/17
- H1 2017/18 interim dividend of DKK 5.0 per share for a total interim dividend of DKK 1,060m
- DKK 1bn share buy-back program to be completed before 2018/19 fiscal year end
 - First part of the share buy-back program of DKK 500m initiated in Q2 and completed in Q3



²⁾ Pay-out ratio calculated as dividend proposed in the financial year/Net profit for the financial year. Pay-out ratio for 2013/14, 2014/15 and 2015/16 is before special items related to Mesh litigation

In sum, we believe Coloplast can continue to deliver stable shareholder returns through ...



- Stable market trends in our Chronic Care business.
- Strong retention program and innovative DtC activities
- Increased focus on growing the business outside Europe
- Additional improvements in manufacturing by leveraging on global operations footprint
- European leverage will provide funds for further investments in sales initiatives
- Resulting in strong free cash flow generation and high return on invested capital

¹⁾ FCF adjusted for Mesh payments in 2013/14, 2014/15, 2015/16, 2016/17, 2017/18 and acquisitions in 2016/17 and 2017/18. Adjustment for Mesh payments includes DKK 500m insurance coverage in 2013/14 and 2014/15 combined.
2) Before special items. Special items Q2 2013/14 includes DKK 1bn net provision. Special items Q4 2014/15 includes DKK 3bn provision. Special items Q4 2015/16 includes DKK 0.75bn provision.





Leading intimate healthcare

Appendices

SenSura Mio



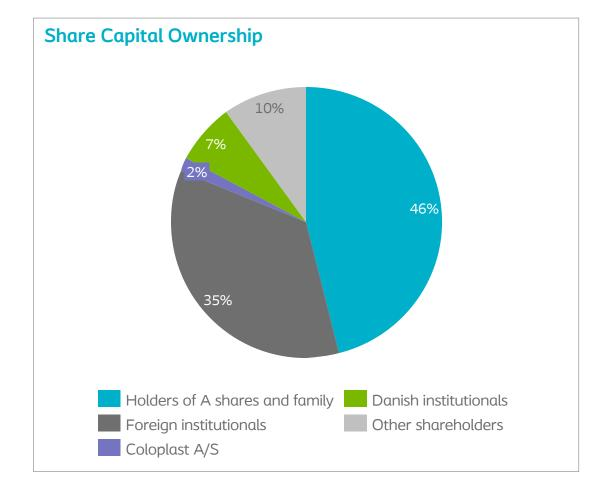
The Coloplast share (COLO'B-KO)

Coloplast share listed on Nasdaq Copenhagen since 1983

 \sim **146 billion DKK** (\sim 23 billion USD) **market cap** @ \sim 675 DKK per share (incl. A shares)

Two share classes:

- 18m A shares carry 10 votes (family)
- 198m **B shares carry** 1 vote (freely traded)
- Free float approx. 54% (B shares)



Note: Share capital ownership as per June 2018



Capital structure

- Overall policy is that excess liquidity is returned to shareholders through a combination of dividends and share buybacks
- Interest bearing debt will be raised in connection with a major acquisition or to support dividends
- Share buy-backs of DKK 500m per year expected
- Bi-annual dividends
- Coloplast has entered into loan facilities to fund Mesh litigation settlements and the acquisition of Comfort Medical
- Interest-bearing net debt of DKK 2,311m at 30 June 2018

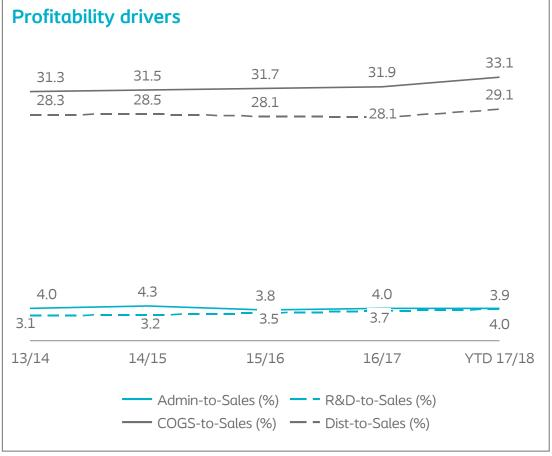


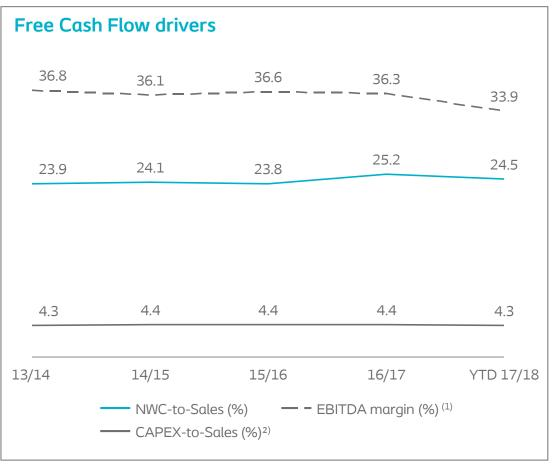


¹⁾ Before special items. Special items Q2 2013/14 includes DKK 1bn net provision. Special items Q4 2014/15 includes DKK 3bn provision. Special items Q4 2015/16 includes 0.75bn provision.



Key Value Ratios





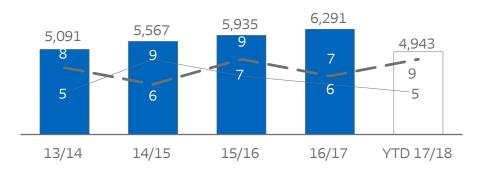
¹⁾ Before special items. Special items Q2 2013/14 includes DKK 1bn net provision. Special items Q4 2014/15 includes DKK 3bn provision. Special items Q4 2015/16 includes 0.75bn provision



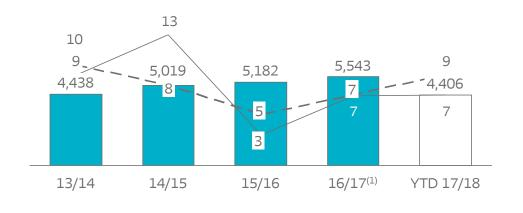
²⁾ Gross CAPEX including investment in intangible assets

Coloplast revenue development by business area

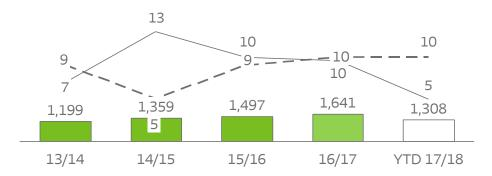
Ostomy Care



Continence Care

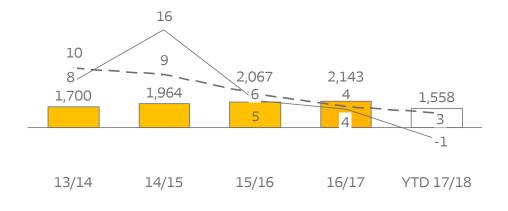


Urology Care



Wound & Skin Care

—— Reported growth (%) ----- Organic growth (%)





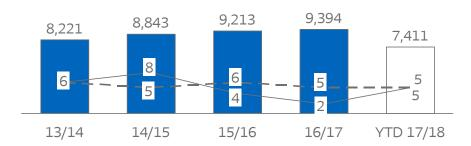
Revenue (DKKm)

¹⁾ Excluding one-off revenue adjustment related to incorrect management of a contract with U.S Veterans Affairs

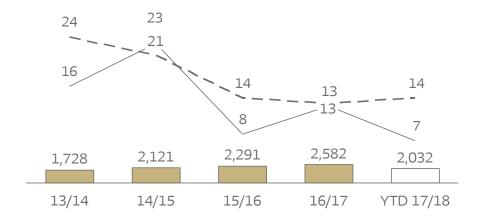
Coloplast A/S - Ostomy Care / Continence Care / Wound & Skin Care / Urology Care Page 35

Coloplast revenue development by geography and total

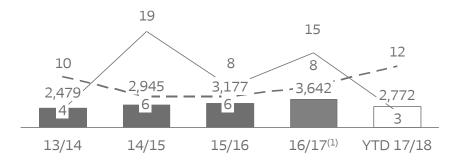
Europe



Emerging Markets



Other Developed Markets



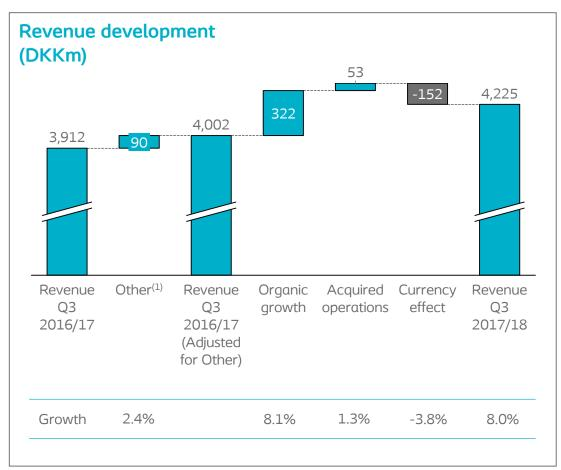
Coloplast group

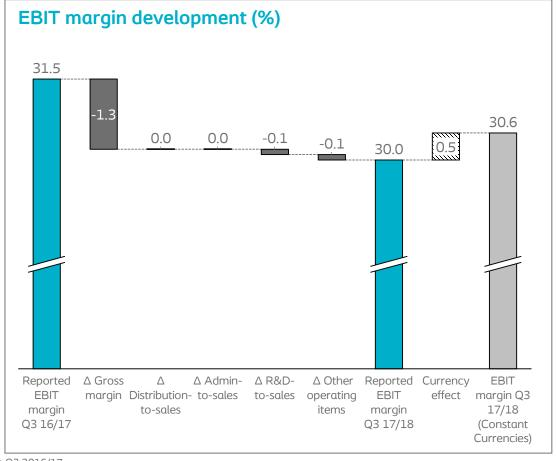


Revenue (DKKm) —— Reported growth (%) ----- Organic growth (%)



Coloplast Q3 revenue and EBIT development

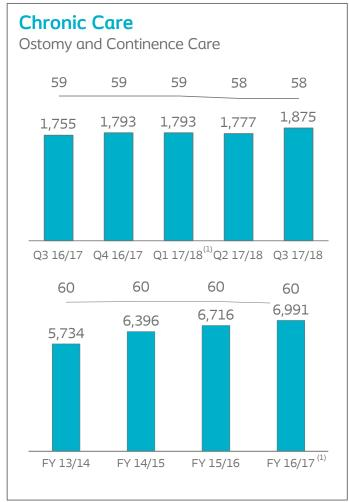




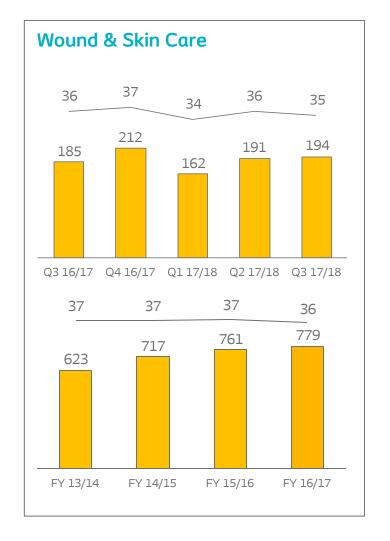
¹⁾ Estimated DKK 90m one-off revenue adjustment related to incorrect management of a contract with U.S. Veterans Affairs in Q3 2016/17.



Segment operating profit







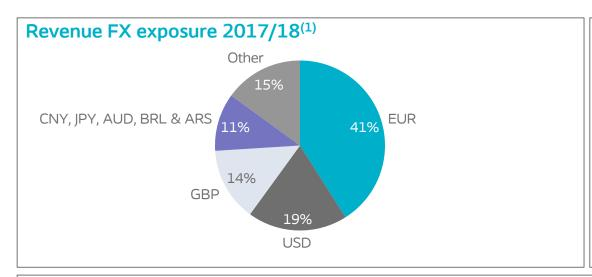
Note: Excludes shared/non-allocated costs

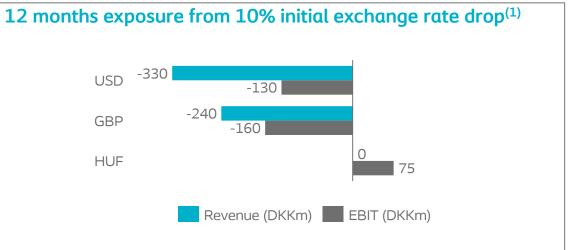
Segment Operating Profit DKKm
Segment Operating Profit Margin (%)



¹⁾ Includes DKK 90m one-off revenue adjustment related to incorrect management of a contract with U.S. Veterans Affairs

Exchange rate exposure FY 2017/18 and hedging policy





Financia	guidance	for 2017	/18
			, — —

DKK	Avg. FX rate 2016/17 ⁽¹⁾	Spot rate, 2 August 2018	Estimated avg. FX rate 2017/18 ⁽²⁾	Change in est. avg. FX rates vs. 2016/17			Change in avg. FX rates for 9M vs. 9M last year
USD	674	641	627	-7%	688	622	-10%
GBP	853	838	842	-1%	862	844	-2%
HUF	2.41	2.32	2.37	-2%	2.40	2.38	-1%
Other selected currencies							
CNY	99	94	96	-3%	100	96	-4%
JPY	6.06	5.74	5.67	-7%	6.18	5.64	-9%
AUD	513	472	477	-7%	518	479	-8%
BRL	211	171	182	-14%	214	185	-13%
ARS	42	23	29	-30%	44	31	-29%

Average exchange rate from 1 October 2016 to 30 September 2017 as applied in the annual report 2016/17.

Hedging Policy

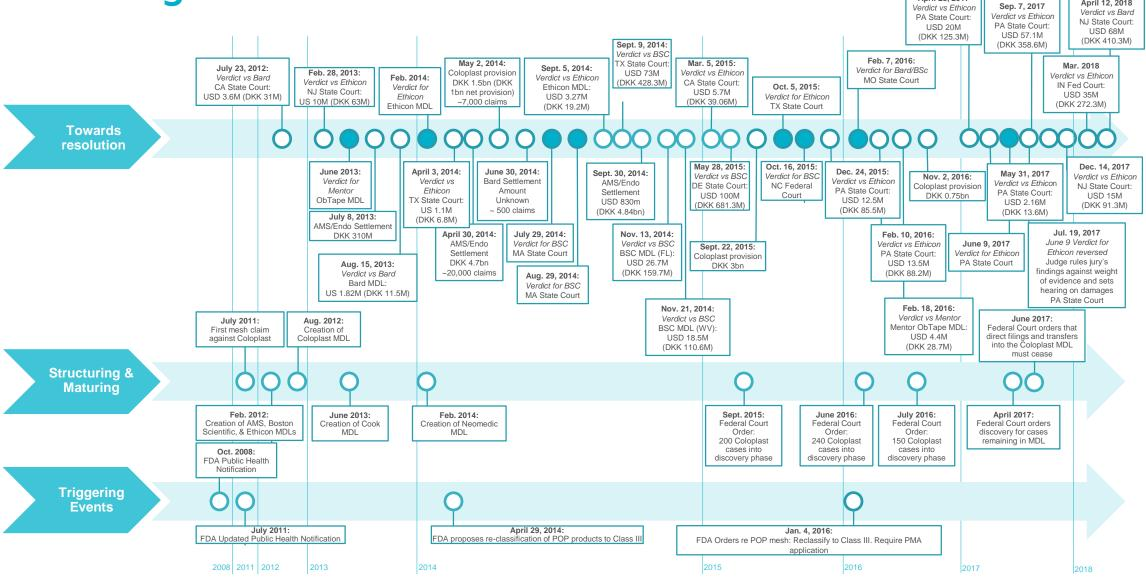
To achieve the objective of a stabile income statement we hedge:

- Key currencies e.g., USD, GBP, HUF using forward contacts and options. Not EUR.
- On average 10-12 months
- Selected balance sheet items in foreign currency and part of the expected rolling 12-month cash flows
- Taking risk. vs. cost of hedging into consideration



²⁾ Estimated average exchange rate is calculated as the average exchange rate year to date combined with the spot rates at 2 August 2018.

Mesh litigation timeline



April 28, 2017


April 12, 2018

US Mesh litigation – Overview of current financial impact

P&L				
	13/14	14/15	15/16	16/17
EBIT (before				
special items)	4,147	4,535	4,846	5,024
Special items	-1,000	-3,000	- 750	0
EBIT	3,147	1,535	4,096	5,024
EBIT % (before				
special items)	33	33	33	32
EBIT %	25	11	28	32

- A total of DKK 5,250m (DKK 4,750 net of insurance coverage) has been provisioned and is considered sufficient
- Currently more than 95% of known cases against Coloplast have been settled







LEAD20 - an update on our direction towards 2020

Superior products and innovation



SenSura® Mio Concave
To be launched in 2018 & 2019

SenSura® Mio
Hospital Assortment
Launched in 2017



SpeediCath® Flex
Launched in 2016

Brava® Protective Seal Launched in 2016

> Biatain® Silicone Sizes & shapes Launched in 2016

Comfeel® Plus Relaunched in 2016

4% R&D to sales in 16/17

Unique user-focused market approach



+ 500,000 enrolments



Live in +20 markets

+ 1 million users in our Coloplast database





Unparalleled efficiency

Innovation Excellence

Production ramp-up directly from Hungary/China:







SenSura® Mio Hospital assortment SenSura® Mio Convex SpeediCath® Flex

Reduction of production employees in Denmark:

GOP3

- 300 FTEs in 2015/16, 2016/17 and 2017/18
- DKK 80-100m saving by 2017/18

GOP4

- 200 FTEs in 2017/18 and 2018/19
- DKK 50m in restructuring costs in 2017/18 and 2018/19
- 150 basis point EBIT margin improvement by 2020/21



We will continue to push for efficiency gains across Global Operations and Business Support

Global Operations Plan 4





1. Risk reduction & stability in supply





2. Automation & operating efficiency



3. Best country location & network optimisation

Business support

- Efficiency improvement in the subsidiaries, HQ and business support centre
- Subsidiaries to focus on commercial priorities
- Add new tasks performed by our Business Centre on an ongoing basis





Health reform landscape

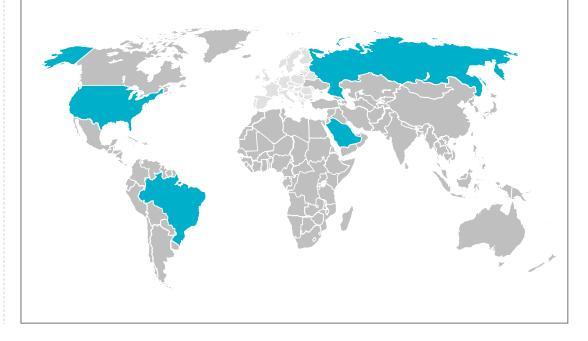
Europe

- France: Reimbursement pressure on WC. Reimbursement review of OC and CC
- Greece: Reimbursement pressure on all BAs
- Germany: Reimbursement pressure on OC and CC
- Netherlands: Reimbursement pressure on OC and CC
- UK: Efficiency savings under NHS reform
- Italy: Regional tenders and pricing challenges



• U.S.: Healthco

- U.S.: Healthcare reform implementation ongoing
- Brazil: Macroeconomic and political challenges
- Russia: Macroeconomic and political challenges
- Saudi Arabia: Macroeconomic and political challenges





CARE helps us increase retention and improve product compliance for in excess of 500,000 enrolled consumers

We co-develop CARE content with local clinicians



Clinically validated content and call protocol



Self-assessments to identify struggling users



Data shared with clinicians

CARE is a personal and "high-touch" program



Advisors available on phone



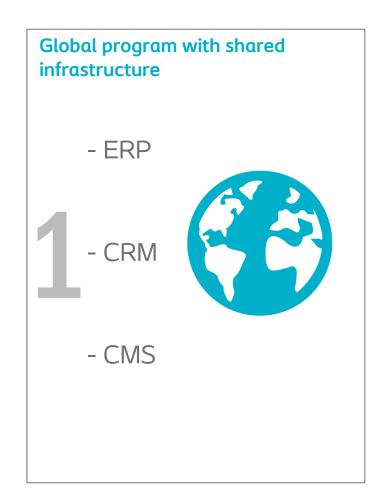
Website with reliable advice and useful self assessment tools 24/7



News, tips and inspiration directly in email or mailbox



Free product and accessories samples





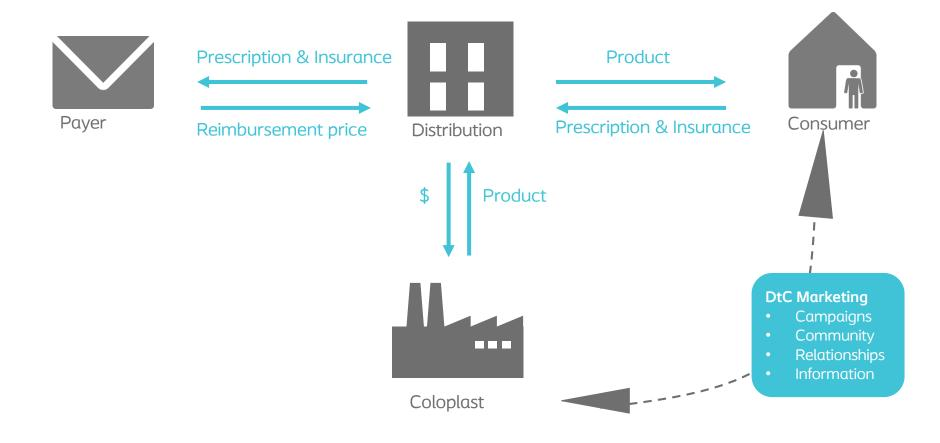
With our DtC marketing program we reach into the community

We operate in numerous channels to expose our service and product offering... You Tube Coloplast





The generic model for distribution and reimbursement of our products



In Wound Care we are progressing with our new ambition



















Publications











Accelerate in EU



Ramp-up





Strengthen position in the US





New management



New investment plan







Leverage position in top 100 cities

6 Selectively invest in EM



Ramping up in selected markets





Introducing Ostomy Care

Disease areas

- Colorectal cancer (est. 45%)
- Bladder cancer (est. 10%)
- Diverticulitis (est. 15%)
- Inflammatory bowel disease (est. 10%)
- Other (est. 20%)

Customer groups

- Nurses, mainly stoma care nurses
- People with a stoma
- Wholesalers/distribution
- Hospital purchasers and GPOs
- Surgeons

Call points

- Hospital & community nurses
- Hospital buyers
- Distributors
- Dealers
- Wholesalers
- Homecare companies

Key products



SenSura® Mio Concave
To be launched in 2018-2019



SenSura® Launched in 2006-2008



SenSura® Mio Convex Launched in 2015



Assura® new generation Launched in 1998



SenSura® Mio Launched in 2014



Alterna® original Launched in 1991

Distribution of revenues*





*Excluding baseplates and accessories



Introducing Ostomy Care Accessories

Market fundamentals

- Market size of DKK ~2bn
- Market growth of 6-8%
- Market share 25-30%
- Main competitors include: Hollister Adapt, ConvaTec, 3M Cavilon, Eakin

Customer groups & call points

- Nurses, mainly stoma care nurses
- People with a stoma
- Wholesalers/distributors
- Hospital purchasers and GPOs
- Surgeons

Market value by geography

- European markets
- Other developed markets
- Emerging markets



Key products



Brava® Protective Seal

 Designed for leakage and skin protection Brava® is a range of ostomy accessories designed to reduce leakage or care for skin, to make our endusers feel secure. Brava® was launched in April 2012 and the range includes 12 different products.



Brava® Elastic Tape

 Elastic so it follows the body and movements



Brava® Skin Barrier

 Reducing skin problems without affecting adhesion



Brava® Lubricating Deodorant

• Neutralizing odour



Brava® Adhesive Remover

• Sting free and skin friendly



Introducing Continence Care

Disease areas

- Spinal Cord Injured, SCI
- Spina Bifida, SB
- Multiple Sclerosis, MS
- Benign prostatic hyperplasia,
 BPH & prostatectomy patients
- Elderly

Customer groups

- Continence or home care nurses
- Wholesalers/distributors
- Hospital purchasers and GPOs

Main call points

- Rehabilitation centers
- Urology wards
- Distributors, dealers & wholesalers

Key products



SpeediCath® Flex Intermittent catheter Launched in 2016



SpeediCath® CompactMale intermittent catheter
Launched in 2011



SpeediCath® Compact Eve Intermittent catheter Launched in 2014



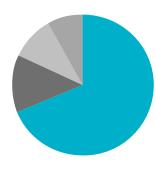
Conveen® Optima External catheter Launched in 05/06













Conveen® Security+ Launched in 2013



Introducing Bowel Management

Disease areas

Faecal incontinence (management products only)

Customer groups

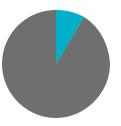
- Spinal Cord Injured, SCI
- Spina Bifida, SB
- Multiple Sclerosis, MS

Call points

- Rehab centers
- Pediatric clinics
- Urology wards

Distribution of revenues

- Peristeen® Anal Irrigation
- Anal plug



Market dynamics

- + Growing awareness
- + Huge underpenetrated and unserved population
- + New devices addressing the many unmet needs
- Still taboo area and non-focus for professionals (doctors)
- · Very little patient awareness
- Training required (nurses, patients)
- + Lack of reimbursement



Peristeen® Anal Irrigation Launched in 2003 Updated in 2011



Anal plugLaunched in 1995



Introducing Urology Care Treatment (surgical) of urological disorders

Disease areas

- Urinary incontinence
- Pelvic organ prolapse
- · Erectile dysfunction
- Enlarged prostate
- · Kidney and urinary stones

Customer groups

- Surgeons
- Purchasing departments and organizations
- End customers

Call points

- Urologists
- Uro-gynaecologists
- Gynaecologists
- Purchasing departments and organizations

Key products



Titan® OTR penile implantLaunched in 2008
Men's health – Surgical Urology



Isiris® cystoscope Launched in 2015 Single use devices



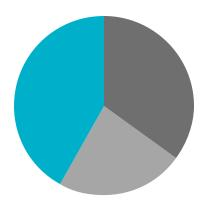
Altis[®] single incision sling Launched in 2012 Women's health – Surgical Urology



JJ stents Launched in 1998 Single use devices

Distribution of revenues







Introducing Wound Care

Disease areas

Chronic wounds

- Leg ulcers
- Diabetic foot ulcers
- Pressure ulcers

Customer groups & call points


Hospitals

- Wound care committees
- Specialist nurses/doctors
- (Purchasers)

Community

- Specialist nurses/doctors
- General practitioners
- District/general nurses
- Large nursing homes

Key products



Biatain® SiliconeFoam dressing with silicone adhesive
Launched in 2013




Biatain® Ag Antimicrobial foam dressing Launched in 2002



Biatain® Silicone Sizes & Shapes New range of different sizes Launched in 2016





Biatain® High exudate mgt. foam dressing Launched in 1998

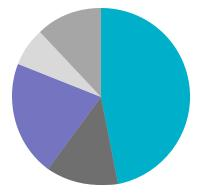


Comfeel® Plus Hydrocolloid dressing Relaunched in 2016











Introducing Skin Care

Disease areas

- Moisture associated skin damage
- Incontinence
- Skin folds & obesity
- Prevention of skin impairments

Customer groups & call points

Hospitals

- Clinical Specialists
- Supply Chain
- Value Analysis Committee

Community

- Wound Clinics
- Long Term Care
- Home Health Agencies
- Distribution

Key products



Sween®

Broad line of skin care products Designed to increase consistency of care



Critic-Aid® Clear / AF Skin Protectant Suitable for neonate to geriatric patients



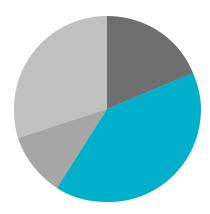
EasiCleanse Bath®
Disposable Bathing Wipes
Improves Patient Experience



InterDry® Ag
Textile with antimicrobial silver
complex
Unique solution for skin on skin
issues

Product mix

- Protectants & Antifungals
- Cleansing/Bathing
- Moisturizers
- Textile





Product market for US Skin Care



Market drivers/limiters

- + Aging and obese population
- + CMS Value Based Purchasing
- + Increased focus on prevention
- + Increased importance of utilization management
- Consolidation of Providers
- Increased competition from both Channel and Manufacturers

Market trends

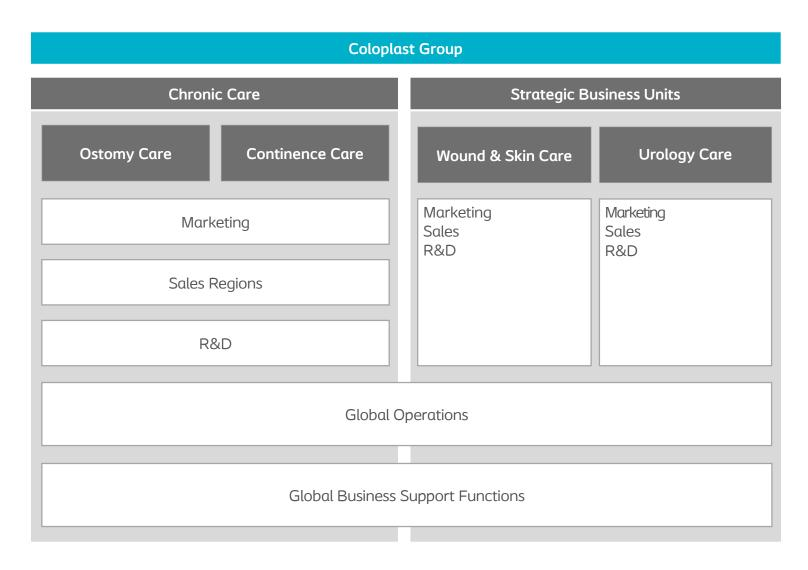
- Increasing size and vertical integration of health systems
- Increasing importance of prevention
- Increasing importance of utilization management
- Increasing scale and vertical integration of market leaders

US Skin Care at a glance

- US market size estimated at DKK5-6bn with 4-5% growth
- Market share: 7-9%
- Main competitors include:
 - Medline Industries
 - Sage Products
 - ConvaTec



The Coloplast organisation





Coloplast Executive Management



Lars Rasmussen

President, CEO

- Born 1959
- With Coloplast since 1988



Anders Lonning-Skovgaard EVP, CFO

- Born 1972
- With Coloplast since 2006



Allan Rasmussen

EVP, Global Operations

- Born 1967
- With Coloplast since 1992



Kristian Villumsen

EVP Chronic Care

- Born 1970
- With Coloplast since 2008



Corporate responsibility – Member of UN Global Compact since 2002 and recognized externally



MEMBER OF

Dow Jones Sustainability Indices

In Collaboration with RobecoSAM (1)





THE INCLUSION OF COLOPLAST A/S IN ANY MSCI INDEX, AND THE USE OF MSCI LOGOS, TRADEMARKS, SERVICE MARKS OR INDEX NAMES HEREIN, DO NOT CONSTITUTE A SPONSORSHIP, ENDORSEMENT OR PROMOTION OF COLOPLAST A/S BY MSCI OR ANY OF ITS AFFILIATES. THE MSCI INDEXES ARE THE EXCLUSIVE PROPERTY OF MSCI. MSCI AND THE MSCI INDEX NAMES AND LOGOS ARE TRADEMARKS OR SERVICE MARKS OF MSCI OR ITS AFFILIATES.



Income statement

DKKm	9M 2016/17	9M 2017/18	Change
Revenue	11,548	12,215	6%
Gross profit	7,854	8,171	4%
SG&A costs R&D costs Other operating income/expenses	-3,728 -436 15	-4,049 -481 35	9% 10% nm
Operating profit (EBIT) Net financial items Tax	3,705 -85 -833	3,676 -31 -839	-1% -64% 1%
Net profit	2,787	2,806	1%
Key ratios			
Gross margin EBIT margin	68% 32%	67% 30%	
Earnings per share (EPS), diluted	13.13	13.21	1%



Balance sheet

DKKm	30 Jun 2017	30 Jun 2018	Change
Balance, total	12,247	12,667	3%
Assets			
Non-current assets	5,729	6,173	8%
Current assets	6,518	6,494	0%
of which:			
Inventories	1,742	1,679	-4%
Trade receivables	2,845	2,970	4%
Restricted cash	769	694	-10%
Marketable securities, cash, and cash equivalents	627	761	21%
Equity and liabilities			
Total equity	4,958	5,202	5%
Non-current liabilities	453	665	47%
Current liabilities of which:	6,836	6,800	-1%
Trade payables	527	659	25%
Key ratios			
Equity ratio	40%	41%	
Invested capital	8,174	8,809	8%
Return on average invested capital before tax (ROIC) 1)	59%	54%	
Return on average invested capital after tax (ROIC) ¹⁾	45%	42%	
Net asset value per share, DKK	23	25	9%
The asset value per strate, bill	23	23	370

¹⁾ This item is before Special items. After Special items, ROIC before tax is 58% (2016/17: 72%), and ROIC after tax is 45% (2016/17: 55%)

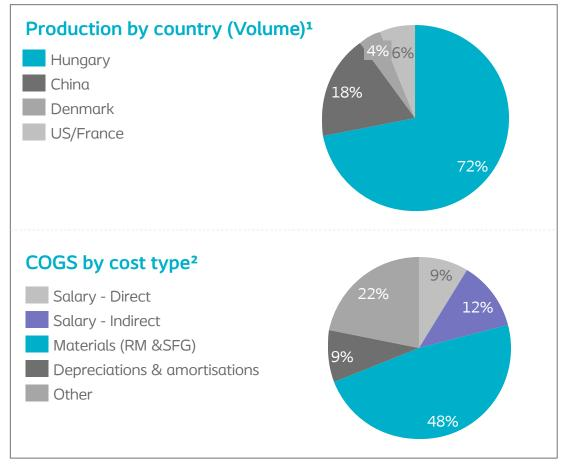


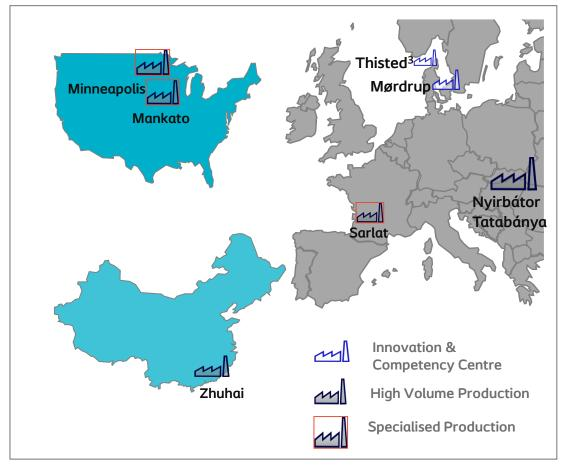
Cash flow

DKKm	9M 2016/17	9M 2017/18	Change
EBITDA	4,156	4,145	0%
Change in working capital	-1,537	-495	-68%
Net interest payments	17	33	94%
Paid tax	-326	-835	nm
Other	-642	-61	-90%
Cash flow from operations	1,668	2,787	94%
CAPEX ¹⁾	-423	-521	23%
PPE divested	45	11	-76%
Acquisition	-1,144	-293	-74%
Securities	176	4	-98%
Cash flow from investments	-1,346	-799	-41%
Free cash flow	322	1,988	nm
Dividends	-2,864	-3,288	15%
Net investment in treasury shares and exercise of share options	-7	-187	nm
Drawdown on credit facilities	2,148	1,234	-43%
Net cash flow for the year	-401	-253	-37%

Coloplast

Manufacturing setup





3) Thisted to be closed by end of 2018/19



¹⁾ Produced quantity of finished goods

²⁾ FY 2016/17 Cost of goods sold, DKK 4,957m

Production sites

Denmark

Mørdrup



- Adhesives production
- Wound care products
- Ostomy care products
- Continence care products
- Pilot development work Adhesives, Continence care and Wound care
- Number of employees in production: ~250





- Machine development & commissioning
- Ostomy care products
- Pilot development work Ostomy care
- Number of employees in production: ~150

France

Sarlat



- Disposable surgical urology products
- Number of employees in production: ~150

US

Minneapolis



- Urology care products
- Number of employees in production: ~100

Mankato



- Skin care products
- Ostomy care accessories
- Number of employees in production: ~100



Production sites

Hungary

Tatabánya



- Ostomy care products
- Adhesives
- Continence care products
- Urology care products
- Number of employees in production: ~1,600

Tatabánya PDC



- Postponement & packaging
- Cross docking
- Warehousing
- Distribution & shipping
- Number of employees: ~450

Nyírbátor



- Catheter care products
- Continence care products
- Wound care products (incl. Compeed)
- Number of employees in production: ~2,200

China

Zhuhai



- Continence care products
- Ostomy care products
- Machine building
- Number of employees in production: ~1,000

Costa Rica

Cartago



- Land purchased in 2018
- Factory operational in 2020
- Global manufacturing facility



Contact Investor Relations

Holtedam 1 DK-3050 Humlebæk Denmark



Ellen Bjurgert

Vice President, Investor Relations
Tel. direct: +45 4911 3376
Office: +45 4911 1800
Fax: +45 4911 1555

dkebj@coloplast.com



Rasmus Sørensen

Senior Manager, Investor Relations
Tel. direct: +45 4911 1786
Office: +45 4911 1800
Fax: +45 4911 1555
dkraso@coloplast.com



Anne-Sofie Søegaard

IR Coordinator

Tel. direct: +45 4911 1924 Office: +45 4911 1800 Fax: +45 4911 1555 dkasso@coloplast.com



Sine Flinck

Student Assistant

Tel. direct: +45 4911 1934 Office: +45 4911 1800 Fax: +45 4911 1555

dksfi@coloplast.com



Our mission

Making life easier for people with intimate healthcare needs

Our values

Closeness... to better understand Passion... to make a difference Respect and responsibility... to guide us

Our vision

Setting the global standard for listening and responding

